

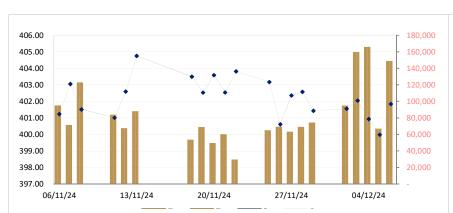
# INVESTMENT RESEARCH WEEKLY BUSINESS NEW 06 DECEMBER 2024

Tel: (855) 23 999 966 / 723 388 / 015 723 388 / 012 840 125 / E-MAIL: INFO@ACLEDASECURITIES.COM.KH

# **CAMBODIA SECURITIES EXCHANGE: MARKET SUMMARY**

Index /	Previous Day	Open	Closing	Change	% Change	From Liste	d till Today	Volume	Value (KHR)	
Companies	,	- pon				High	Low		,	
Index	399.98	398.88	401.84	1.86	▲0.47	662	398	148,769	938,957,830	
PPWSA	6,180	6,160	6,160	-20.	▼0.32	8,100	6,100	6,349	39,119,360	
GTI	5,160	5,160	5,180	20.	▲0.39	5,460	2,130	12,508	64,443,720	
РРАР	13,360	13,800	13,480	120.	▲0.90	18,300	12,000	286	3,841,760	
PPSP	2,200	2,210	2,210	10.	▲ 0.45	2,590	1,990	1,460	3,226,360	
PAS	11,300	11,340	11,340	40.	▲0.35	14,560	10,620	142	1,608,060	
ABC	6,880	6,880	6,920	40.	▲0.58	11,600	6,760	115,870	799,270,960	
PEPC	2,420	2,420	2,430	10.	▲0.41	3,400	2,030	127	308,360	
DBD	2,030	2,030	2,040	10.	▲0.49	2,630	1,980	11,448	23,092,020	
JSL	3,420	3,420	3,430	10.	▲0.29	6,080	2,210	3	10,270	
CAMGSM	2,430	2,410	2,440	10.	▲0.41	3,630	2,260	6,730	16,333,950	
MJQE	2,030	2,040	2,050	20.	▲0.99	2,550	2,000	5,297	10,805,300	

# CSX DAILY STOCK INDEX (Last 30 Days)



# **Securities News**

# **Business & Economic News**

# CAMBODIA: China agrees on 6-point economic cooperation with Cambodia

China in principle agreed to assist Cambodia in six major economic areas including developing green energy and infrastructure, modernizing the technology, agriculture and health sectors, and accelerating the corridor projects. Hun Sen, President of the Senate, on the conclusion of his China visit (December 2-4) was given assurance by the Chinese top brass to provide grants or concessional loans to back up all projects while the Kingdom decided to integrate the Pentagonal Strategy with the Belt and Road Initiative (BRI). According to a press release from the General Secretariat of the Senate on Wednesday, China committed to encouraging Chinese investors, tourists, and officials to visit the Kingdom to build stronger economic

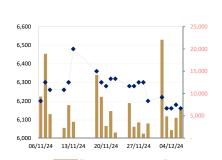
Listed Comp	appior								
Listed Comp									
PWSA	Phnom Penh Water Supply								
	Authority								
Industry	Water Utility								
GTI	Grant Twins Int. (Cambodia) Plc.								
Industry	Apparel Clothing								
PPAP	Phnom Penh Autonomous Port.								
Industry	Port Services								
PPSP	Phnom Penh SEZ PLC.								
Industry	SEZ Developer								
PAS	Sihanouk Ville Autonomous Port.								
Industry	Port Services								
ABC	ACLEDA Bank								
Industry	Financial								
PEPC	PESTECH Cambodia								
Industry	Power								
DBD	DBD Engineering PLC								
Industry	Construction and Engineering								
JSL	JS Land PLC.								
Industry	Condo Developer								
CGSM	CAMGSM Plc.								
Industry	Telecommunications								
MJQE	MENGLY J. QUACH EDUCATION PLC								
Industry	Education								

cooperation for the benefit of citizens. Both nations dedicated to advancing the 'Diamond Cooperation', focusing on 6 key areas including the establishment of the industrial and technology corridor, the rice and fishery corridor, the development of green energy, and interconnected infrastructure, as well as modernizing agriculture, health and technological innovation. The initiative aimed to strengthen bilateral ties by enhancing collaboration in tourism, cultural exchanges, education, training, and youth delegation visits, with active support from relevant institutions, the statement added. During his three-day mission to China, Mr Hun Sen held separate bilateral meetings with Xi Jinping, President of the People's Republic of China, Wang Huning, Chairman of the Chinese People's Political Consultative Conference and Zhao Leji, Chairman of the Standing Committee of the National People's Congress of China (SCNPC). Prak Sokhonn, Minister of Foreign Affairs and International Cooperation (MFAIC), Tea Banh, Member of the Supreme Privy Council to His Majesty the King, Sun Chanthol, Deputy Prime Minister and First Vice-Chairman of the Council for the Development of Cambodia (CDC) and Hun Many, Deputy Prime Minister and Minister of Civil Service, were present during these meetings. During these meetings, Mr Hun Sen and the Chinese leaders praised the strong bilateral relationship, highlighting their comprehensive strategic partnership and shared vision for a high-quality future. Beijing reaffirmed its support for the Cambodian People's Party and the government in pursuing a development path suited to Cambodia's needs, emphasizing mutual respect, collaboration, and a shared commitment to strengthening ties and building a Cambodia-China community of shared future in the new era. Speaking to Khmer Times, Dr Seun Sam, a policy analyst at the Royal Academy of Cambodia, highlighted the alignment between Cambodia's Pentagonal Strategy and China's Belt and Road Initiative (BRI), stating that integrating these long-term master plans could yield significant economic benefits. Dr Sam emphasized that the BRI is an expansive infrastructure network spanning over 142 countries across Asia and Europe, requiring participants to invest in interconnected transportation and logistics systems.

#### CAMBODIA: Cambodia to showcase tourism potential at TRAVEX 2025

Several Cambodian tour operators, agencies and sellers of travel products have lined up to join ASEAN Travel Exchange (TRAVEX) 2025, the regional travel meet and exhibition, to be held in Johor, Malaysia from January 15 to 20, according to the Ministry of Tourism, on Monday. In a statement, the ministry said that the event, formerly scheduled to be help from January 19 to 25, has now been advance. According to it, tour operators, agencies and accommodation service providers, besides sellers and buyers from ASEAN member countries with around 200 booths displaying a variety of tourism products, will attend the event. "The event plays an important role in boosting tourism growth in the region, promoting tourism business opportunities and showcasing Cambodia's rich tourism potential to the international markets, particularly ASEAN markets," the statement noted. The event will serve as a platform to establish new business relationships, good cooperation in the tourism sector and strengthen the tourism partnerships among the ASEAN Member States through the network of travel agencies and the cooperation of ASEAN tourism. The Ministry of Tourism called upon tour operators, private sector players, media, national and international tourists, the public and relevant institutions to promote and participate in TRAVEX 2025 to bring tourists that are more international to Cambodia, the Kingdom of Wonder. According to Tourism Malaysia, around 30 countries from around the world are expected to participate in TRAVEX 2025, organized along with the ASEAN Tourism Forum 2025. The event, to be held at the Persada Johor International Convention Centre, is a business platform designed for ASEAN buyers and sellers to connect with each other and explore a diverse range of destination products and services, it said, adding that 1,500 participants including buyers and sellers will join the event. From Cambodia, 15 companies will take part in TRAVEX 2025, Tourism Malaysia said. The event offers a unique opportunity for networking through pre-scheduled appointments that are essential to strengthen partnerships and explore new business avenues within the ASEAN tourism sector. According to Thourn Sinan, Chairman of the Pacific Asia Travel Association (Cambodia Chapter), participation in regional travel exhibitions like TRAVEX 2025 offers several benefits for Cambodia's tourism. Foremost among the benefits are the networking opportunities, he told Khmer Times yesterday. "These events provide a platform for tourism stakeholders to connect with travel agents, tour operators, and industry professionals. This can lead to partnerships and collaborations that enhance Cambodia's visibility in the travel market," Sinan pointed out. Next comes marketing exposure. Cambodia, he said, can display its unique attractions, culture, and experiences to a wider audience.

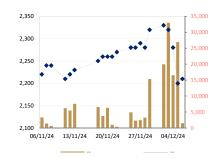
**PWSA Daily Stock Price** 



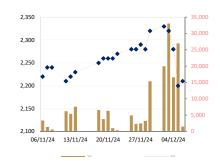
#### **GTI Daily Stock Price**



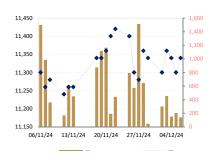
#### **PPAP Daily Stock Price**



#### PPSP Daily Stock Price



#### PAS Daily Stock Price



The securities fire?ager2.com trust See important disclosures at the end of ths report

# CAMBODIA: Kingdom attracts 5.3 million foreign tourists in ten months

Cambodia attracted 5.37 million international tourists during the first ten months of 2024, a year-on-year increase of 22 %, according to a report released by the Ministry of Tourism. Thailand emerged as the top source market for foreign tourist arrivals in Cambodia from January to October with 1.72 million visitors, a year-on-year decrease of 14.9 %, the report said. Some 1.08 million Vietnamese and 691,736 Chinese tourists travelled during the period, up 31.6 % and 52.5 % respectively, it added. As many as 1.9 million foreign visitors, or about 35.5 % of the total foreign tourist arrivals, travelled to Cambodia by air, a year-on-year increase of 27 %. The remaining tourists arrived via land border gates and waterways, the report pointed out. The increased figures reflected the result of efforts made by the ministry and relevant parties in promoting the tourism sector, said Top Sopheak, Secretary of State and Spokesman of the Ministry of Tourism. Speaking to Khmer Times, Sopheak said, "This growth of foreign tourist arrivals reflected that the tourism sector in Cambodia is recovering upward. The representative also attributed the growth to the more connected flights, providing convenience to tourists visiting the Kingdom. The ministry previously projected a target of seven million foreign tourist arrivals by 2025, exceeding the 6.6 million recorded in 2019. Cambodia well known for its world cultural heritage sites, such as the Angkor Archaeological Park in Siem Reap province, the Preah Vihear Temple and Koh Ker Temple in Preah Vihear province, and the Sambor Prei Kuk Archaeological Site in Kampong Thom province. Besides, the Kingdom has a 450-kilometre-long pristine coastline stretching across four southwestern provinces of Preah Sihanouk, Kampot, Kep and Koh Kong. At the same time, the ministry's report showed that Cambodia's outbound tourism also went up by 2.6 % to 1.57 million during the mentioned period. Tourism contributes about 13 % of Cambodia's gross domestic product (GDP). In 2019, the pre-pandemic period, Cambodia welcomed its highest number of international tourists at 6.61 million. Last year, the Kingdom received 5.45 million foreign visitors, earning a gross revenue of \$3.08 billion, according to the Ministry of Tourism.

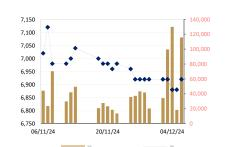
# CAMBODIA: Investors eye cashew nut shells for bioenergy in Kingdom

Several foreign companies and investors have expressed interest in studying and investing in biomass and bioenergy production using cashew nut shells and branches in Cambodia. Biomass plays a vital role in the transition to clean and sustainable energy systems. The 8th Biomass & Bioenergy Asia Conference held in Ho Chi Minh City, Vietnam on November 27-28, brought together industry leaders, experts, and investors to discuss the latest advancements and opportunities in biomass and bioenergy across the region. The Vice President of the Cashew Nut Association of Cambodia (CAC), Suy Kokthean, who took part in the conference last week, told Khmer Times yesterday that the conference focused on the potential of producing biomass from discarded cashew nut byproducts, particularly the shells and branches that farmers trim and discard. Kokthean said that foreign investors from around the world, especially from Europe have shown significant interest in biomass derived from cashew nut shells and branches. "Cashew nut shell biomass represents a valuable opportunity for clean energy production and waste reduction, especially in countries with significant cashew production like Cambodia," he said. "My presentation aimed not only to attract Vietnamese investors but also to engage investors from around the world, particularly those from Europe who have shown interest in exploring biomass opportunities in Cambodia. I gave a presentation to a big company from Europe that expressed interest in investing \$500 million in biomass projects in Southeast Asia," Kokthean said. According to Kokthean, a major company will officially visit Cambodia in January 2025 for a study, and he will guide them in meeting with representatives of the government, particularly from the Council for the Development of Cambodia to seek advice and recommendations regarding the investment project. "If we can attract investors, our farmers will no longer face difficulties in disposing branches that they cut. Instead, they can sell the branches for biomass production, providing them with additional income to support their farming activities," his added. Cashew nutshells are the de-shelled nuts left as a residue from the main product, the cashew nuts. The physical and chemical characteristics of cashew shells make them a great substitute for fossil fuels. Biomass refers to organic materials derived from plants, animals, and microorganisms that could use as a renewable energy source. According to the Ministry of Agriculture, Forestry and Fisheries (MAFF), cashew nut shells can be sold for approximately \$115 to \$130 per ton and processed into oil or used in metal incinerators.

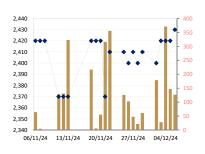
# CAMBODIA: American tourists top the list at Angkor Archaeological Park, while Chinese tourists rank fourth

According to a report from Angkor Enterprise, on 4 December 2024, American tourists ranked first among nearly 400,000 international visitors to the Angkor Archaeological Park. In the first 11 months of 2024, 898,339 tourists purchased tickets to Angkor Archaeological Park, an increase of 28.33 % compared to the same period in 2023. This generated nearly \$42 million

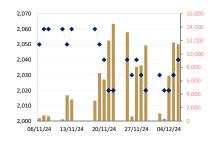
**ABC Daily Stock Price** 



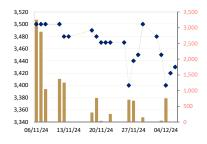
#### **PEPC Daily Stock Price**



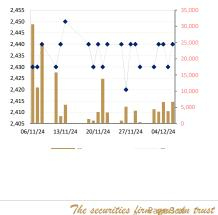
#### **DBD Daily Stock Price**



#### JSL Daily Stock Price



### CAMGSM Daily Stock Price

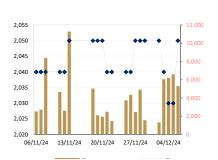


in revenue. Cambodia received the most visitors from the United States, with 92,841, an increase of 10.33 %. British tourists ranked second with 77,446 visitors, an increase of 8.62 %, followed by visitors from Australia with 72,399, and China in fourth place with 71,176. South Korea ranked fifth with 65,885 tourists. Ly Se, Director General of the Angkor Enterprise, stated that the increase in international tourists attribute to the cooperation between the government and the private sector in promoting Cambodia's major tourist destinations, particularly the peace factor, which has encouraged many international tourists to visit Cambodia. Ly Se added that before the COVID-19 outbreak, the number of tourists from the United States, Europe, and Australia were similar. However, the number of tourists from Asia appears lower due to the economic impact in some countries. Currently, ticket prices for the Angkor Archaeological Park are divided into three categories one-day tickets cost \$37, 3-day tickets cost \$62 (valid for 10 days), and seven-day tickets cost \$72 (valid for 30 days). The number of international tourists purchasing three-day and seven-day tickets increased by more than 40 % in October, November, and December 2024.

# CAMBODIA: Cambodia nets \$1.79 billion from rice exports

Cambodia has earned \$1.79 billion from paddy and milled rice exports in the first November of this year, a report from the Cambodia Rice Federation showed yesterday. From January to November, the Kingdom shipped 575,562 tons of milled rice to 67 countries, earning \$413 million, marginally down by 1.6 % compared to the same period last year. China and Europe are the major markets for Cambodia's milled rice, importing 109,448 tons of milled rice worth \$69 million. The Kingdom shipped 283,981 tons of milled rice to 26 European countries worth \$207 million. The country also exported 113,792 tons to seven ASEAN nations including Timor-Leste, read the report. Raising production and storage capacity and elevating rice quality standards have boosted Cambodia's rice exports to the international markets, said CRF President Chan Sokheang. "Cambodian rice market is growing abroad due to quality recognition and also thanks to cooperation between the government and the private sector, which led to the improved quality of the commodity," Sokheang told Khmer Times. The exported rice varieties included fragrant rice, organic rice, white rice, parboiled rice and japonica rice. The Kingdom also earned \$1.37 billion from the export of 4.6 million tons of paddy rice during the first eleven months of this year. The government's support for the rice sector includes its initiatives to improve infrastructure and technical assistance to farmers and the branding of Cambodian rice. The country's focus on improving rice quality and implementing sustainable farming practices has contributed to its growing reputation as a reliable supplier of high-quality rice. Malis Angkor, the certification mark for Cambodian Premium Aromatic Rice, won the World's Best Rice for the sixth time at the World's Best Rice Competition on November 7 during the World Rice Conference 2024 in Manila; the Philippines. The Cambodia Rice Federation has set an ambitious target to export at least a million tons of milled rice by 2025.

#### MJQE Daily Stock Price



Date	Index/Stock	Open	High	Low	Close	Change	Δ (%)	Volume	Value (mil. KHR)	Value (\$)*	Mar. Cap. (mil. KHR)
	Index	398.88	402.01	398.88	401.84	1.86	▲ 0.47%	154,923	951,254,820	237,814	10,879,193
	PPWSA	6,160	6,180	6,120	6,160	-20.00	▼0.32%	6,349	39,119,360	9,779.84	535,755
	GTI	5,160	5,200	5,080	5,180	20.00	▲ 0.38%	12,508	64,443,720	16,110.93	207,200
	PPAP	13,800	13,800	13,320	13,480	120.00	▲ 0.89%	286	3,841,760	960.44	278,825
	PPSP	2,210	2,210	2,200	2,210	10.00	▲ 0.45%	1,460	3,226,360	806.59	158,844
06/12/24	PAS	11,340	11,340	11,300	11,340	40.00	▲ 0.35%	142	1,608,060	402.02	972,654
	ABC	6,880	6,940	6,860	6,920	40.00	▲0.58%	115,870	799,270,960	199,817.74	2,997,488
	PEPC	2,420	2,430	2,420	2,430	10.00	▲0.41%	127	308,360	77.09	182,11
	DBD	2,030	2,050	2,000	2,040	10.00	▲ 0.49%	11,448	23,092,020	5,773.01	13,18
	JSL	3,420	3,430	3,420	3,430	10.00	▲ 0.29%	3	10,270	2.57	88,18
	CAMGSM	2,410	2,440	2,410	2,440	10.00	▲0.41%	6,730	16,333,950	4,083.49	4,780,622
	MJQE Index	2,040 400.72	2,050 400.84	2,030 399.40	2,050 399.98	20.00 0.95	<b>▲</b> 0.98% <b>▲</b> 0.24%	5,297 66,361	10,805,300 270,581,860	2,701.33 67,645	664,32 10,192,13
	PPWSA	6,140	6,180	6,120	6,180	20.00	▲ 0.32%	4,570	28,042,420	7,010.61	537,494
	GTI	5,100	5,180	5,040	5,160	60.00	<b>▲</b> 1.17%	6,226	32,051,820	8,012.96	206,40
	РРАР	13,340	13,360	13,340	13,360	-40.00	▼0.29%	70	935,140	233.79	276,34
05/12/24	PPSP	2,200	2,220	2,180	2,200	-80.00	▼3.50%	26,979	59,397,810	14,849.45	158,12
55/22/27	PAS	11,140	11,320	11,140	11,300	-40.00	▼0.35%	203	2,287,660	571.92	969,22
	ABC	6,880	6,900	6,860	6,880	0.00	0.00%	18,323	125,964,060	31,491.02	2,980,16
	PEPC	2,420	2,420	2,420	2,420	0.00	0.00%	148	358,160	89.54	181,36
	DBD	2,050	2,050	2,040	2,040	-10.00	▼0.48%	6,213	12,675,550	3,168.89	13,18
	JSL	3,450	3,480	3,450	3,470	-10.00	▼0.28%	42	145,250	36.31	89,214
	CAMGSM MJQE	2,430 2,050	2,450	2,420 2,030	2,440 2,050	10.00 0.00	▲ 0.41% 0.00%	3,587 1,935	8,723,990 3,947,920	2,181.00 986.98	4,780,62 664,32
	Index	401.62	401.97	397.78	400.93	1.12	▲ 0.28%	158,411	984,033,840	246,008	10,217,59
	PPWSA	6,180	6,180	6,140	6,160	0.00	0.00%	1,790	11,020,440	2,755.11	535,75
	GTI	5,120	5,200	5,020	5,100	-100.00	▼ 1.92%	3,861	19,582,900	4,895.73	204,00
	РРАР	13,440	13,440	13,320	13,400	-40.00	▼0.29%	330	4,422,600	1,105.65	277,17
04/42/24	PPSP	2,300	2,300	2,250	2,280	-40.00	▼1.72%	16,583	37,627,610	9,406.90	163,87
04/12/24	PAS	11,360	11,360	11,280	11,340	-20.00	▼0.17%	152	1,722,680	430.67	972,65
	ABC	6,920	6,920	6,820	6,880	-40.00	▼0.57%	129,978	895,875,320	223,968.83	2,980,16
	PEPC	2,420	2,430	2,370	2,420	0.00	0.00%	371	895,430	223.86	181,36
	DBD JSL	2,040 3,450	2,070 3,470	2,040 3,450	2,040 3,470	-10.00 20.00	▼ 0.48% ▲ 0.57%	344	702,810 13,840	175.70 3.46	13,18 89,21
	CAMGSM	2,430	2,460	2,430	2,450	10.00	▲ 0.40%	4,998	12,170,210	3,042.55	4,800,21
	MJQE	2,430	2,460	2,430	2,430	-20.00	▼ 0.97%	4,539	9,237,930	2,309.48	4,800,21
	Index	401.75	402.33	399.54	402.05	0.49	◆ 0.37% ▲ 0.12%	153,633	873,072,220	218,268	10,224,48
	DDIA/CA	C 100	6 240	C 1CD	C 1CD	<b>CO 00</b>		4 909	20 215 120	7 552 70	F 3F 7F
	PPWSA	6,160	6,240	6,160	6,160	-60.00	▼ 0.96%	4,898	30,215,120	7,553.78	535,75
	PPAP	5,240 13,560	5,240 13,560	5,060 13,140	5,200	-40.00	▼ 0.76% ▼ 0.88%	11,671 350	4,708,760	14,973.35	208,00
02/42/24	PPSP	2,320	2,340	2,300	2,320	-120.00	▼ 0.42%	33,069	76,927,210	19,231.80	166,75
03/12/24	PAS	11,300	11,380	11,300	11,360	60.00	▲ 0.53%	453	5,122,180	1,280.55	974,37
	ABC	6,900	6,920	6,860	6,920	0.00	0.00%	99,564	686,732,960	171,683.24	2,997,48
	PEPC	2,420	2,420	2,420	2,420	20.00	▲ 0.83%	28	67,760	16.94	181,36
	DBD	2,070	2,080	2,070	2,080	10.00	▲ 0.48%	21	43,480	10.87	13,44
	JSL	3,440	3,460	3,420	3,450	10.00	▲ 0.29%	620	2,138,180	534.55	88,70
	CAMGSM MJQE	2,440 2,050	2,450 2,050	2,440 2,040	2,440 2,050	-10.00 0.00	▼ 0.40% 0.00%	2,959 1,917	7,223,190 3,912,850	1,805.80 978.21	4,780,62 664,32
	Index	402.58	404.11	399.57	401.56	0.13	▲ 0.03%	98,734	513,593,840	128,398	10,188,61
	PPWSA	6,200	6,260	6,140	6,220	20.00	▲ 0.32%	22,069	135,775,380	33,943.85	540,97
	GTI	5,120	5,300	5,120	5,240	120.00	▲ 2.34%	11,993	62,849,360	15,712.34	209,60
02/12/24	PPAP	13,400	13,660	13,020	13,560	20.00	▲ 0.14%	440	5,802,960	1,450.74	280,48
	PPSP	2,330	2,340	2,300	2,330	10.00	▲ 0.43%	19,951	46,423,520	11,605.88	167,46
	PAS	11,680	11,680	11,260	11,300	-40.00	▼0.35%	302	3,428,140	857.04	969,22
	ABC	6,920	6,940	6,900	6,920	0.00	0.00%	34,195	236,249,640	59,062.41	2,997,48
	PEPC	2,410	2,420	2,380	2,400	-10.00	▼0.41%	179	428,960	107.24	179,86
	DBD	2,060	2,070	2,060	2,070	10.00	▲ 0.48%	2,253	4,641,680	1,160.42	13,37
	JSL	3,490	3,490	3,400	3,450	-30.00	▼0.86%	137	467,250	116.81	88,70
	CAMGSM	2,420	2,440	2,420	2,420	0.00	0.00%	7,215	17,526,950	4,381.74	4,741,43
	MJQE	2,040	2,040	2,040	2,040	0.00	0.00%	304	620,160	155.04	661,08
	Index	402.45	402.71	401.23	401.43	1.15	▲0.29%	95,687	423,016,660	105,754	10,185,63
29/11/24		402.45 6,280	402.71 6,280	401.23 6,200	401.43 6,200	-100.00	▲ 0.29% ▼ 1.58%	95,687 3,313	20,596,020	105,754 5,149.01	10,185,63

1.66 204,800 The securities firm?aggen5cotin trust |

See important disclosures at the end of the report

	PPAP	13,400	13,540	13,400	13,540	20.00	▲ 0.14%	21	281,540	70.39	280,0
	PPSP	2,290	2,330	2,280	2,320	40.00	▲ 1.75%	15,331	35,438,980	8,859.75	166,7
	PAS	11,360	11,360	11,320	11,340	-20.00	▼0.17%	47	533,460	133.37	972,6
	ABC	6,920	6,940	6,900	6,920	0.00	0.00%	20,310	140,562,060	35,140.52	2,997,4
	PEPC DBD	2,400 2,080	2,420	2,400	2,410	10.00	▲ 0.41% ▼ 0.48%	61	147,000 32,182,910	36.75	180,6
	JSL	3,440	2,080 3,480	2,070 3,440	2,070 3,470	-10.00 30.00	<ul><li>€ 0.48%</li><li>▲ 0.87%</li></ul>	15,498 2,576	8,864,560	8,045.73 2,216.14	13,3 89,2
	CAMGSM	2,410	2,420	2,410	2,420	10.00	▲ 0.87% ▲ 0.41%	5,196	12,523,510	3,130.88	4,741,4
	MJQE	2,040	2,050	2,030	2,050	10.00	▲ 0.49%	19,746	40,259,510	10,064.88	664,3
	Index	403.13	403.13	398.66	402.58	0.22	▲ 0.05%	65,891	393,912,330	98,478	10,216,2
	PPWSA	6,300	6,300	6,240	6,300	0.00	0.00%	1,030	6,453,640	1,613.41	547,9
	GTI	5,280	5,280	5,120	5,240	-20.00	▼0.38%	13,559	70,051,500	17,512.88	209,6
	PPAP	13,460	13,520	13,460	13,520	60.00	▲ 0.44%	117	1,574,880	393.72	279,6
	PPSP	2,290	2,300	2,280	2,280	-10.00	▼0.43%	3,260	7,463,120	1,865.78	163,8
8/11/24	PAS	11,440	11,440	11,080	11,360	80.00	▲ 0.70%	646	7,233,160	1,808.29	974,3
	ABC	6,940	6,940	6,900	6,920	0.00	0.00%	41,616	287,768,620	71,942.16	2,997,4
	PEPC	2,400	2,400	2,400	2,400	-10.00	▼0.41%	22	52,800	13.20	179,8
	DBD	2,080	2,080	2,070	2,080	0.00	0.00%	1,636	3,395,860	848.97	13,4
	JSL	3,500	3,500	3,450	3,460	10.00	▲0.28%	176	611,030	152.76	88,9
	CAMGSM	2,440	2,440	2,430	2,430	0.00	0.00%	3,829	9,307,720	2,326.93	4,761,0
	MJQE	2,050	2,050	2,040	2,050	0.00	0.00%	2,861	5,846,410	1,461.60	664,3
	Index	402.60	403.17	400.47	402.36	1.75	▲ 0.44%	65,835	409,600,260	102,400	10,191,8
	PPWSA	6,280	6,300	6,240	6,300	20.00	▲ 0.31%	3,514	22,020,400	5,505.10	547,9
	GTI	5,280	5,280	5,180	5,260	100.00	▲ 1.93%	9,521	50,003,120	12,500.78	210,4
	PPAP	13,500	13,500	13,460	13,460	-40.00	▼0.29%	211	2,847,500	711.88	278,
7/11/24	PPSP	2,280	2,290	2,280	2,290	10.00	▲ 0.43%	2,477	5,649,660	1,412.42	164,
	PAS	11,080 6,940	11,280 10,560	11,080	11,280	-20.00 0.00	▼0.17% 0.00%	1,512	16,947,840 299,443,200	4,236.96 74,860.80	967,
	ABC PEPC	2,410	2,410	6,900 2,400	6,920 2,410	10.00	0.00%	43,272	115,480	28.87	2,997,
	DBD	2,090	2,090	2,080	2,410	0.00	0.00%	719	1,501,120	375.28	130,
	JSL	3,500	3,500	3,460	3,500	0.00	0.00%	45	156,330	39.08	89,
	CAMGSM	2,430	2,430	2,410	2,420	0.00	0.00%	4,516	10,915,610	2,728.90	4,741,
	MJQE	2,040	2,050	2,030	2,050	10.00	▲ 0.49%	21,675	44,211,040	11,052.76	664,
	Index	403.25	403.86	400.61	400.61	2.56	▲ 0.63%	73,097	407,678,510	101,920	10,148,
	PPWSA	6,260	6,280	6,180	6,280	0.00	0.00%	2,533	15,753,320	3,938.33	546,
	GTI	5,340	5,400	5,140	5,160	-100.00	▼1.90%	16,914	88,512,160	22,128.04	206,
	PPAP	13,440	13,500	13,300	13,500	60.00	▲ 0.44%	68	913,960	228.49	279,
C 14 4 12 4	PPSP	2,270	2,280	2,260	2,280	0.00	0.00%	2,281	5,177,950	1,294.49	163,
6/11/24	PAS	11,380	11,380	11,300	11,300	-100.00	▼0.87%	576	6,526,840	1,631.71	969,
	ABC	6,960	6,980	6,920	6,920	-40.00	▼0.57%	37,316	258,972,020	64,743.01	2,997,
	PEPC	2,410	2,410	2,400	2,400	-10.00	▼0.41%	103	247,230	61.81	179,
	DBD	2,090	2,090	2,070	2,090	0.00	0.00%	1,915	3,990,770	997.69	13,
	JSL	3,570	3,570	3,430	3,530	-40.00	▼1.12%	185	650,740	162.69	90
	CAMGSM	2,410	2,420	2,390	2,400	-10.00	▼0.41%	11,206	26,933,520	6,733.38	4,702
	MJQE	2,050	2,050	2,030	2,030	-10.00	▼0.49%	8,752	17,816,230	4,454.06	657
	Index	403.84	404.01	401.69	403.17	0.64	▲ 0.16%	92,173	452,685,550	113,171	10,280
		6 0 0 0	6 9 9 9		6.000					10.000.05	
	PPWSA	6,300	6,300	6,200	6,280	-40.00	▼0.63%	7,850	48,811,400	12,202.85	546
	GTI	5,280	5,300	5,100	5,260	-20.00	▼0.37%	10,966	57,273,800	14,318.45	210
	PPAP	13,600	13,600	13,440	13,440	-160.00	▼1.17%	147	1,977,960	494.49	277
5/11/24	PPSP	2,280	2,280	2,270	2,280	10.00	▲ 0.44%	4,896	11,132,880	2,783.22	163
	PAS ABC	11,540 6,980	11,540 6,980	11,200 6,940	11,920 6,960	-20.00 -20.00	▼0.17% ▼0.28%	791 35,594	8,925,220 247,712,240	2,231.31 61,928.06	1,022 3,014
	PEPC	2,390	2,410	2,390	2,410	0.00	0.00%	126	301,160	75.29	180
	DBD	2,390	2,410	2,390	2,410	0.00	0.00%	2,064	4,278,620	1,069.66	130
	JSL	3,490	3,490	3,420	3,480	70.00	▲ 2.05%	32	110,160	27.54	89
	CAMGSM	2,430	2,440	2,410	2,430	10.00	▲ 0.41%	29,707	72,162,110	18,040.53	4,761
	MJQE	2,040	2,040	2,030	2,040	0.00	0.00%	14,588	29,721,240	7,430.31	661
	Index	404.48	405.36	401.87	403.81	1.27	▲ 0.32%	40,246	193,277,650	48,319	10,205
	PPWSA	6,320	6,340	6,280	6,320	0.00	0.00%	1,249	7,866,880	1,966.72	549
	GTI	5,320	5,320	5,200	5,280	-40.00	▼0.75%	8,341	43,886,220	10,971.56	211
	PPAP	13,580	13,600	13,560	13,600	100.00	▲ 0.74%	239	3,248,760	812.19	281
	PPSP	2,270	2,270	2,250	2,270	10.00	▲ 0.00%	369	836,630	209.16	163
2/11/24	PAS	11,460	11,500	11,400	11,420	20.00	▲ 0.17%	442	5,062,940	1,265.74	979
	ABC	6,980	7,000	6,960	6,980	20.00	▲ 0.28%	13,638	95,147,760	23,786.94	3,023,
	PEPC	2,360	2,420	2,360	2,410	40.00	<b>▲</b> 1.68%	356	855,400	213.85	180
	DBD	2,220	2,240	2,220	2,240	10.00	▲ 0.44%	9,767	21,762,400	5,440.60	14,
	JSL	3,620	3,890	3,620	3,890	-30.00	▼0.76%	423	1,630,370	407.59	100,
	CAMGSM	2,400	2,410	2,390	2,400	10.00	▲ 0.41%	5,422	12,980,290	3,245.07	4,702,

The securities first agenticative trust | See important disclosures at the end of this report

# DISCLAIMER

ALL RESEARCH based on material compiled from data considered reliable at the time of writing. However, information and opinions expressed will be subject to change at short notice, and no part of this report is to be construed as an offer or solicitation of an offer to transact any securities or financial instruments whether referred to herein or otherwise. We do not accept any liability directly or indirectly that may arise from investment decision-making based on this report. The company, its directors, officers, employees and/or connected persons may periodically hold an interest in the securities mentioned.

All Rights Reserved. No part of this publication may be used or re-produced without expressed permission from ACLEDA SECURITIES PLC.

# **ACLEDA IN GROUP**

# ACLEDA BANK PLC.

# **HEADQUARTERS**

# 61,PreahMonivong Blvd., SangkatSrahChork,
Khan Daun Penh, Phnom Penh, Kingdom of Cambodia.
P.O. Box: 1149
Tel: (855) 23 998 777 / 430 999
Fax: (855) 23 998 666 / 430 555
E-mail: acledabank@acledabank.com.kh
Website: www.acledabank.com.kh
SWIFT: ACLBKHPP

# ACLEDA UNIVERSITY OF BUSINESS

### **HEADQUARTERS**

Address: #1397, Phnom Penh-Hanoi Friendship Blvd., Phum Anlong Kngan, Sangkat Khmuonh,Khan Saensokh, Phnom Penh, Kingdom of Cambodia P. O. Box: 1149 Tel: + 855 (0)15 900 457 / 10 900 537 / 15 600 410 E-mail: info@aub.edu.kh Website: www.aub.edu.kh

# ACLEDA BANK PLC.

CASH SETTLEMENT, SECURITIES REGISTRAR, SECURITIES TRANSFER, AND PAYING AGENT

# **HEADQUARTERS**

# 61,PreahMonivong Blvd., SangkatSrahChork,
Khan Daun Penh, Phnom Penh, Kingdom of Cambodia.
P.O. Box: 1149
Tel: (855) 23 998 777 / 430 999
Fax: (855) 23 998 666 / 430 555
E-mail: acledabank@acledabank.com.kh
Website: www.acledabank.com.kh
SWIFT: ACLBKHPP

# ACLEDA INSTITUTE OF BUSINESS

# **HEADQUARTERS**

Address: #1397, Phnom Penh-Hanoi Friendship Blvd., Phum Anlong Kngan, Sangkat Khmuonh,Khan Saensokh, Phnom Penh, Kingdom of Cambodia P. O. Box: 1149 Tel: + 855 (0)23 881 790 / 999 944 E-mail: info@acleda-aib.edu.kh Website: www.acleda-aib.edu.kh

# ACLEDA BANK LAO LTD.

#### **HEADQUARTERS**

#398, Corner of Dongpalane and Dongpaina Road, Unit 20, Phonesavanh
Neua Village, Sisattanak District, Vientiane Capital, Lao PDR. P.O. Box: 1555 Hotline :1800
Tel: +856 (0)21 264 994 / 264 998 Fax: +856 (0)21 264 995 / 219 228
E-mail: acledabank@acledabank.com.la Website: www.acledabank.com.la SWIFT: ACLBLALA

# ACLEDA MFI MYANMAR CO., LTD.

# HEADQUARTERS

#186(B), ShweGonTaing Road, Yae Tar Shae Block, Bahan Township, Yangon Region,
The Republic of the Union of Myanmar. Tel: (+95-1) 559 475 / 552 956
Website: www.acledamfi.com.mm